

# Osceola County District 3 Community Meeting

December 4, 2018











### LYNX Services

ACCESS LYNX



**Fixed Route** 



NeighborLink



Road Rangers





Vanpool



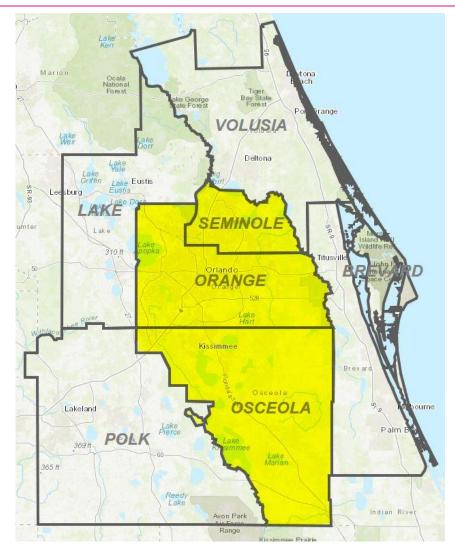








### Service Area













### **Board of Directors**



Chair
Lee Constantine
Seminole
County
Commissioner



Vice Chair Buddy Dyer Mayor of Orlando



Secretary
Mike Shannon
FDOT
District 5
Secretary



Jerry Demings Orange County Mayor-Elect



Viviana Janer Osceola County Commissioner











## Funding

## FY19 Budget \$142,371,411

### WHO FUNDS LYNX? STATE LOCALS 9.2% **CUSTOMERS FEDERAL** 17.4% 48.1% 13.6% RESERVES CONTRACT 4.7% **SERVICES** OTHER INCOME 4.5% 2.6%







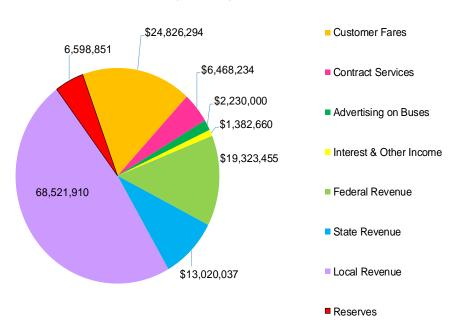




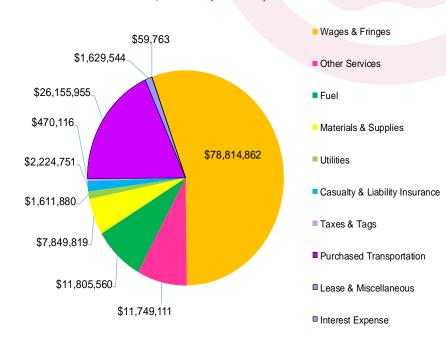


### **Operating Budget**

# Operating Revenue \$142,371,411



# Operating Expense \$142,371,411



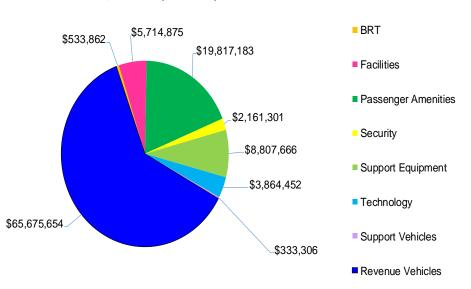
Osceola County Local Funding \$7,380,518



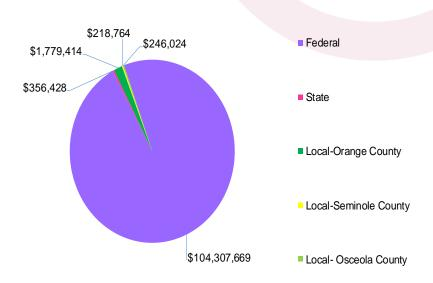


### Capital Budget

## Capital Budget \$106,908,299



# Capital Contributions \$106,908,299







### LYNX Ridership vs. Osceola Ridership

LYNX Average Daily Ridership by Route\*

1,070

\*Ridership is based on average daily ridership for October 2018 (total ridership per day of 79,200 divided by 74 routes)

Link	Route	Average Daily Ridership**
10	EAST US 192/ ST CLOUD	1,052
18	S ORANGE AVE/KISSIMMEE	515
26	PLEASANT HILL RD	1,021
55	WEST US 192/FOUR CORNERS	2,044
56	WEST US 192/MAGIC KINGDOM	1,670
57	JOHN YOUNG PARKWAY	372
108	SOUTH US 441/KISSIMMEE	584
155	OSCEOLA PKWY/THE LOOP/BVL	40
306	POINCIANA/MAGIC KINGDOM	65
407	KISSIMMEE/LAKE NONA/OIA	57
426	POINCIANA	165
441	S OBT EXPRESS	168
	TOTAL (OSCEOLA COUNTY)	7,753

\*\*Only Osceola County ridership shown for routes crossing county lines.

\*\*Central Florida Regional Transportation Authority













## LYNX Average Weekday Ridership by Route

Link No	oute FY 2018 Average			
1	WINTER PARK/ALTAMONTE SPRINGS	323		
3	LAKE MARGARET	665		
6	DIXIE BELLE	108		
7	S ORANGE AVE/FLORIDA MALL	741		
8	W OAK RIDGE RD/INTL DR	6,816		
9	WINTER PARK/ROSEMONT	491		
10	EAST US 192/ST CLOUD	826		
102	ORANGE AVE/SOUTH US 17/92	1,522		
103	NORTH US 17-92 SANFORD	738		
104	EAST COLONIAL DR/UCF	1,684		
105	WEST COLONIAL DR/WINTER GARDEN 1,675			
106	NORTH US 441/APOPKA	1,876		
107	SOUTH US 441/FLA MALL	2,365		
108	SOUTH US 441/KISSIMMEE	1,366		
11	S ORANGE AVE/ORLANDO INTL AIRP	992		
111	OIA/SEAWORLD	569		
125	SILVER STAR RD CROSSTOWN	2,073		
13	UNIVERSITY OF CENTRAL FLORIDA	705		
15	CURRY FORD RD/VCC EAST	1,391		
18	S ORANGE AVE/KISSIMMEE	1,041		
20	MALIBU/MERCY DR.	568		
208	KISSIMMEE/SUNRAIL FEEDER	26		
21	CARVER SHORES	2,170		
210	KNIGHTLYNX BLUE LINE	50		
212	UCF SHUTTLE	7		
23	WINTER PARK/SPRING VILLAGE	393		
24	MILLENIA	187		

25 26 28 29 300 301 302	MERCY DRIVE /SHADER RD  PLEASANT HILL RD  E COLONIAL DR/AZALEA PARK  E COLONIAL DR/GOLDENROD  3D-DOWNTOWN ORLANDO/HOTEL PLAZ  3D-PINE HILLS/ANIMAL KINGDOM  3D-ROSEMONT/MAGIC KINGDOM  3D-WASHINGTON SHORES/DISNEY MG  3D-RIO GRANDE/VISTANA	1,044 748 1,071 1,217 59 173 150 78
28 29 300 301	E COLONIAL DR/AZALEA PARK E COLONIAL DR/GOLDENROD  3D-DOWNTOWN ORLANDO/HOTEL PLAZ 3D-PINE HILLS/ANIMAL KINGDOM  3D-ROSEMONT/MAGIC KINGDOM  3D-WASHINGTON SHORES/DISNEY MG	1,071 1,217 59 173
29 300 301	E COLONIAL DR/GOLDENROD  3D-DOWNTOWN ORLANDO/HOTEL PLAZ  3D-PINE HILLS/ANIMAL KINGDOM  3D-ROSEMONT/MAGIC KINGDOM  3D-WASHINGTON SHORES/DISNEY MG	1,217 59 173 150
300 301	3D-DOWNTOWN ORLANDO/HOTEL PLAZ 3D-PINE HILLS/ANIMAL KINGDOM 3D-ROSEMONT/MAGIC KINGDOM 3D-WASHINGTON SHORES/DISNEY MG	59 173 150
301	3D-PINE HILLS/ANIMAL KINGDOM 3D-ROSEMONT/MAGIC KINGDOM 3D-WASHINGTON SHORES/DISNEY MG	173 150
	3D-ROSEMONT/MAGIC KINGDOM 3D-WASHINGTON SHORES/DISNEY MG	150
302	3D-WASHINGTON SHORES/DISNEY MG	
	·	78
303	3D-RIO GRANDE/VISTANA	
304		160
305	3D- METRO WEST/ALL STAR RESORT	68
306	POINCIANA/MAGIC KINGDOM	81
313	WINTER PARK	189
319	RICHMOND HTS/RICHMOND ESTATES	917
320	AVALON PARK SCHOOLS CONNECTOR	47
34	SANFORD/SUNRAIL	532
36	LAKE RICHMOND	600
37	PARK PROMENADE/FLORIDA MALL	2,508
38	DOWNTOWN ORLANDO/INTL DR	459
40	AMERICANA BLVD/UNIVERSAL ORLAN	1,152
405	APOPKA CIRCULATOR	238
406	FASTLINK 406 - DOWNTOWN ORLANDO	24
407	FASTLINK 407 - KISSIMMEE/LAKE	95
416	POINCIANA/HAINES CITY	27
418	FLORIDA MALL/MEADOW WOODS/MEDI	204
42	INTL DR/ORLANDO INTL AIRPORT	1,814
426	POINCIANA	212
427	US 27 EXPRESS	110
434	STATE RD 434 CROSSTOWN	434

Link No	Route	FY 2018 Average
436N	436N - NORTH S R 436	1,193
436S	436S - SOUTH S R 436	2,112
44	CLARCONA/ZELLWOOD	503
441	S. OBT EXPRESS	516
443	LEE RD CROSSTOWN	654
45	LAKE MARY	233
46E	SR46/DOWNTOWN SANFORD	22
46W	46W - SR 46/SEMINOLE TOWNE CENT	23
48	W COLONIAL DR/POWERS DR	1,666
49	W COLONIAL DR/PINE HILLS	1,569
50	DOWNTOWN ORLANDO/MAGIC KINGDOM	1,702
51	CONWAY/ORLANDO INTL AIRPORT	635
54	OLD WINTER GARDEN RD	388
55	WEST US 192/FOUR CORNERS	1,711
56	WEST US 192/MAGIC KINGDOM	1,721
57	JOHN YOUNG PARKWAY	597
58	SHINGLE CREEK	79
60	LYMMO ORANGE	1,479
61	LYMMO LIME	165
62	LYMMO GRAPEFRUIT	769
63	LYMMO NORTH QUARTER	116











# LYNX Cost Per Passenger Trip Comparison (Osceola County)

	Existing Service Information			Performance Ratios		
Link	Annual Cost	Total Hours	Total Miles	Total Passenger Trips (FY- 18)	Cost per Passenger Mile	Cost per Passenger Trip
10	\$2,068,148	23,144	354,590	292,047	\$1.29	\$7.08
18	\$1,779,336	19,912	307,194	352,711	\$0.92	\$5.04
26	\$1,451,385	16,242	259,578	287,600	\$0.92	\$5.05
55	\$2,629,061	29,421	451,424	702,911	\$0.68	\$3.74
56	\$2,955,761	33,077	554,898	710,600	\$0.76	\$4.16
57	\$1,113,247	12,458	196,215	220,182	\$0.92	\$5.06
108	\$2,212,464	24,759	295,201	596,985	\$0.67	\$3.71
155	\$487,816	5,459	81,885	1,642	\$54.03	\$297.09
306	\$135,648	1,518	37,752	28,617	\$0.86	\$4.74
407	\$509,709	5,704	155,944	29,045	\$3.19	\$17.55
416	\$178,988	2,003	41,584	7,384	\$4.41	\$24.24
426	\$848,116	9,491	164,985	66,455	\$2.32	\$12.76
427	\$331,526	3,710	89,551	29,020	\$2.08	\$11.42
441	\$750,713	8,401	135,908	152,795	\$0.89	\$4.91
		System	Average		\$0.75	\$4.15











### Current LYNX/SunRail Connections

### **SEMINOLE COUNTY**

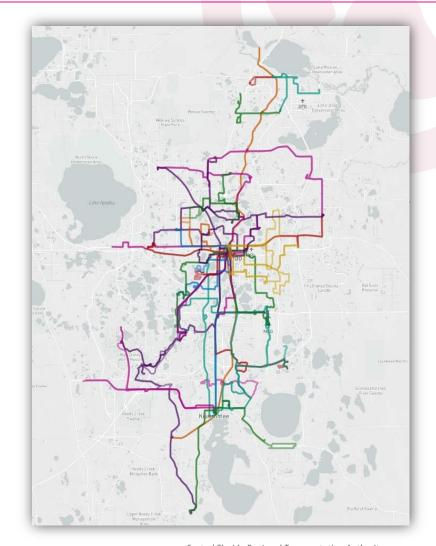
- Sanford Station Links 34, 46E, 46W, NL 651
- Lake Mary Link 45
- Longwood Link 434
- Altamonte Springs Link 436N

#### ORANGE COUNTY

- Maitland Link 102, NL 652
- Winter Park Links 1, 9, 23, 102, 443
- Florida Health/Health Village Links 102, 125
- LYNX Central Station 34 routes
- Church Street LYMMO Grapefruit
- Orlando Health/Amtrak Link 40
- Sand Lake Road Links 11, 18, 42, 111
- Meadow Woods Links 18, 418

#### **OSCEOLA COUNTY**

- Tupperware Link 155, NL 631, 632
- Kissimmee/Amtrak 9 routes
- Poinciana Link 306, NL 604













### SunRail Station Ridership



- Compared ridership from October 2017 and October 2018 (-16%).
- New stations at Meadow Woods, Tupperware, Kissimmee, & Poinciana opened July 2018.
- New and expanded bus services were offered in conjunction with the July 2018 SunRail Phase II expansion.

LYNX Fixed-Route Average Daily Boardings & Alightings by Station				
LYNX°	Oct-17	Oct-18		
Days of Operation	23	23		
Sanford	448	151		
Lake Mary	100	58		
Longwood	54	40		
Altamonte Springs	202	225		
Maitland	10	27		
Winter Park	234	172		
Florida Hospital/Health Village	435	399		
LYNX Central Station				
Church Street Station				
Orlando Health/Amtrak	35	7		
Sand Lake Road	246	248		
Meadow Woods		130		
Tupperware		23		
Kissimmee/Amtrak				
Poinciana		3		











### SunRail Station NeighborLink Ridership

(S) LYNX®			
SILITIA		Aug-17	Aug-18
Days of Operation		23	23
SunRail Station	NL Route		
Sanford	651	1,518	1,137
Maitland	652	457	384
Tupperware	631	1,079	724
Tupperware	632	485	259
Poinciana	604	215	365
Total - All Routes		3754	2869

- Compared ridership from August 2017 to August 2018.
- All ridership shown is total for route, not just at each SunRail station.
- Increases for each route are shown as result of the SunRail Phase II implementation.

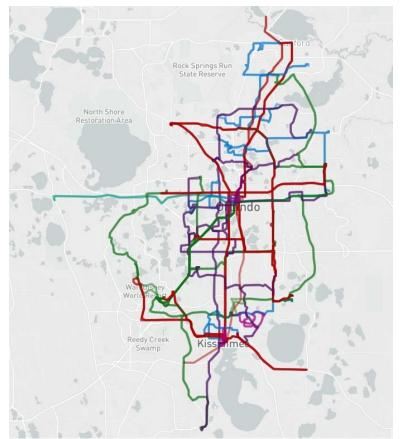






### Future LYNX/SunRail Connections

- LYNX' Long Range (2028) Route Optimization Plan calls for greatly expanded bus service in the region.
- SunRail/LYNX bus connections will continue to be maintained at all stations (except DeBary).








### Mobility Management – Fixed Route

- Avoided \$1.7M of paratransit contractor cost through negotiations
- Implementation of Mobility
   Management Service Delivery
   Model:
  - Changes to call center combining fixed route and paratransit for cross training opportunities
  - Added private providers to the paratransit system
  - Potential Savings of \$5M for FY19









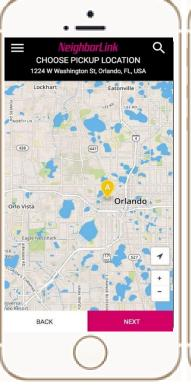




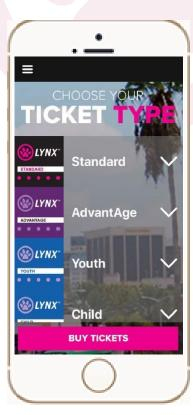
### Technology











LYNX Wi-Fi

**Bus Tracker** 

NeighborLink

See & Say

LYNX PawPass





### Connect With Us













### Contact

### **Edward L. Johnson**

Chief Executive Officer
Central Florida Regional Transportation Authority

Direct: (407) 254-6017

Cell: (407) 463-6346

Text: (407) 955-1839

Fax: (407) 254-6280

Email: eljohnson@golynx.com

455 N. Garland Avenue Orlando, FL 32801









